UNVEILING STUDENT TRAJECTORIES AT A LARGE ONLINE INSTITUTION

STEVE NETTLES, PH.D. & LORAINE DEVOS-COMBY, PH.D.





BUILDING ON GRANT FUNDED RESEARCH

- ☐ Builds on research by Learning Works Grant
- □ Analyzed attendance and course behavior of students at California Community Colleges
- ☐ Use these data to strengthen support services and interventions, especially for students who are not successfully reaching completion



APPLYING THIS APPROACH AT ASHFORD UNIVERSITY

Purpose

- Profiles based on behavior in first two years at Ashford
- Guide structural and policy changes, as well as student support

Population

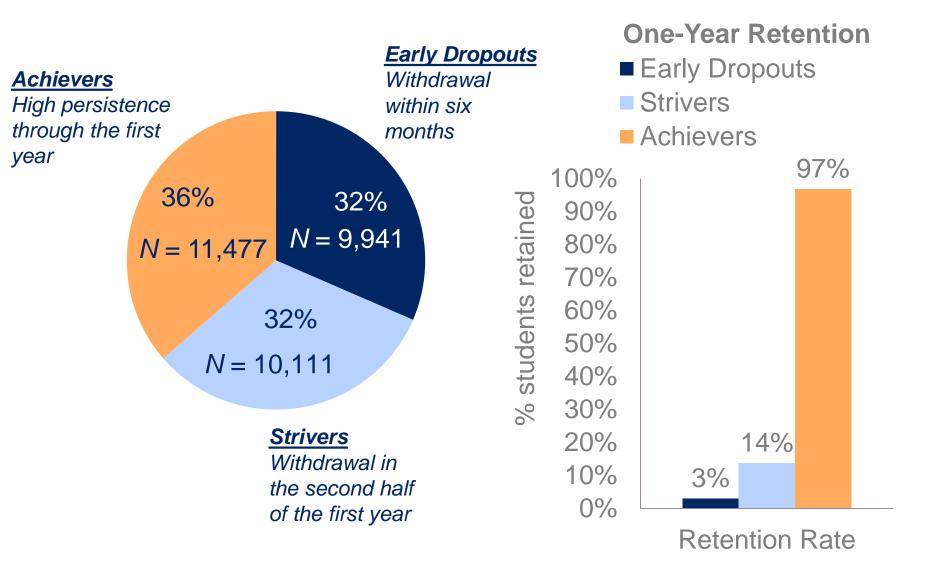
• 31,529 Matriculated Bachelor's students who started online in the 2012-13 academic year

Analysis

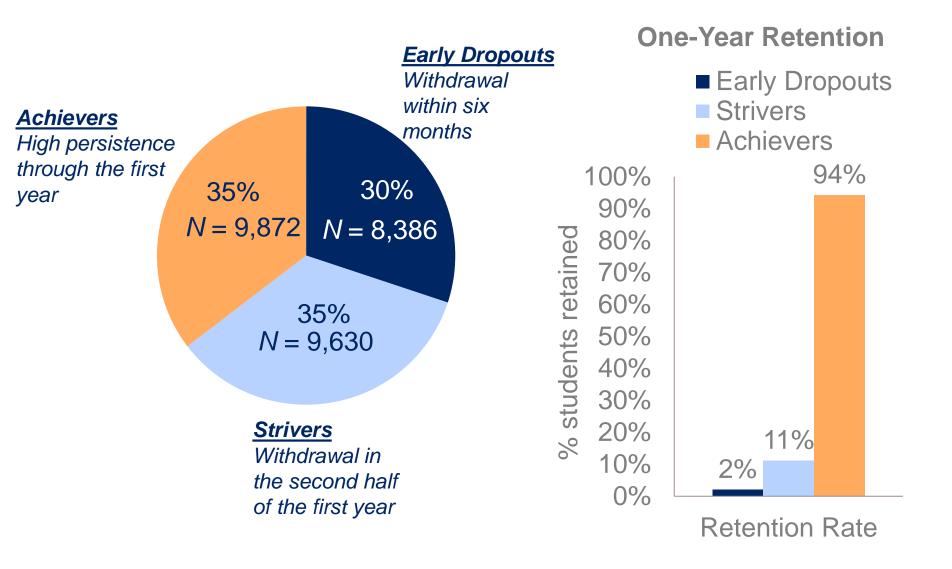
•	Cluster analysis (data mining technique) to identify the optimal
	number of profiles accounting for the data based on:

☐ Transfer credits	☐ GPA at first withdrawal
☐ First course grade	Monthly attendance in first two
Successful course completion	years
□ Credits attempted & earned	Current status
☐ First year breaks & withdrawal	☐ Academic watch (Transfers without
information	transcripts, or coming in with GPA < 2.0)

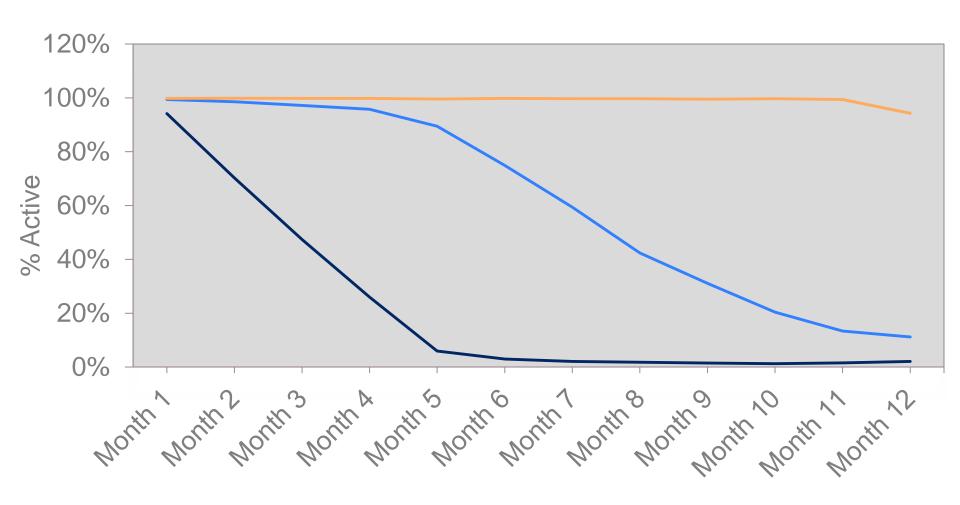
INITIAL BEHAVIORAL SEGMENTATION



2014 STUDENT BEHAVIORAL SEGMENTATION



2014 STUDENT MONTHLY PROGRESSION



Early Dropouts

75% attempted only 1-2 courses in 26 weeks
Earned av. 5 credits in first six months & 5 in first year
11% failed matriculation course
67% with GPA ≤ 3.0
<1% graduated within two years

Strivers

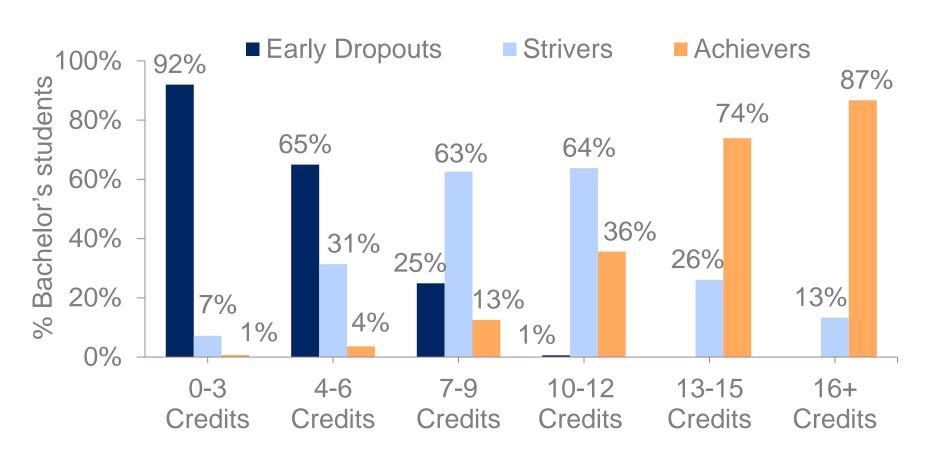
Earned av. 11 credits in first six months & 13 in first year 50% passed 4 courses in 26 weeks 78% with GPA ≤ 3.0 4% failed matriculation course

<1% graduated within two years

Achievers

Earned av. 15 credits in first 6 months & 27 in first year 90% achieved 4-in-26 97-99% active each month in first year 70% were active at 24 months 49% with GPA ≤ 3.0 <1% failed matriculation course 29% graduated within 2 years

CREDITS EARNED BY WEEK 26



INCREASING RETENTION

☐ Goal: Increase Retention by 1%

Convert 36.4% (3,060) Early Dropouts into Strivers.

OR

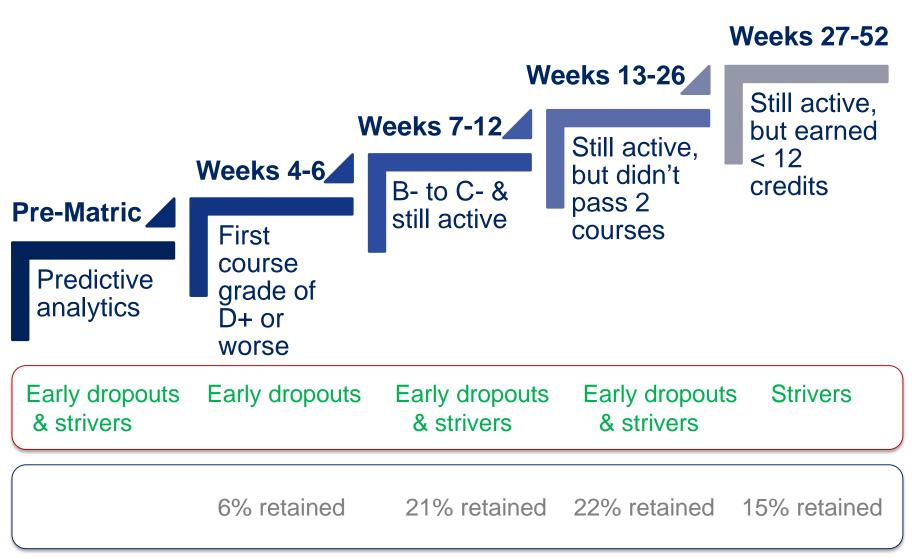
Convert 3.5% (336) Strivers into Achievers.

OR

Convert 3.6% (303) Early Dropouts into Achievers.

Converting Strivers into Achievers offers the best return on effort.

USING THE MODEL TO GUIDE INTERVENTION



THANK YOU!!!

Office of Institutional Effectiveness

Steve Nettles, Associate Vice President: Stephen.nettles@ashford.edu
Loraine Devos-Comby, Director: Loraine.devos@ashford.edu