# Using CIRP Survey Data to Focus Discussions on Improving Student Learning

CAIR 2010 November 19, 2010 San Diego, CA

### Laura Palucki Blake

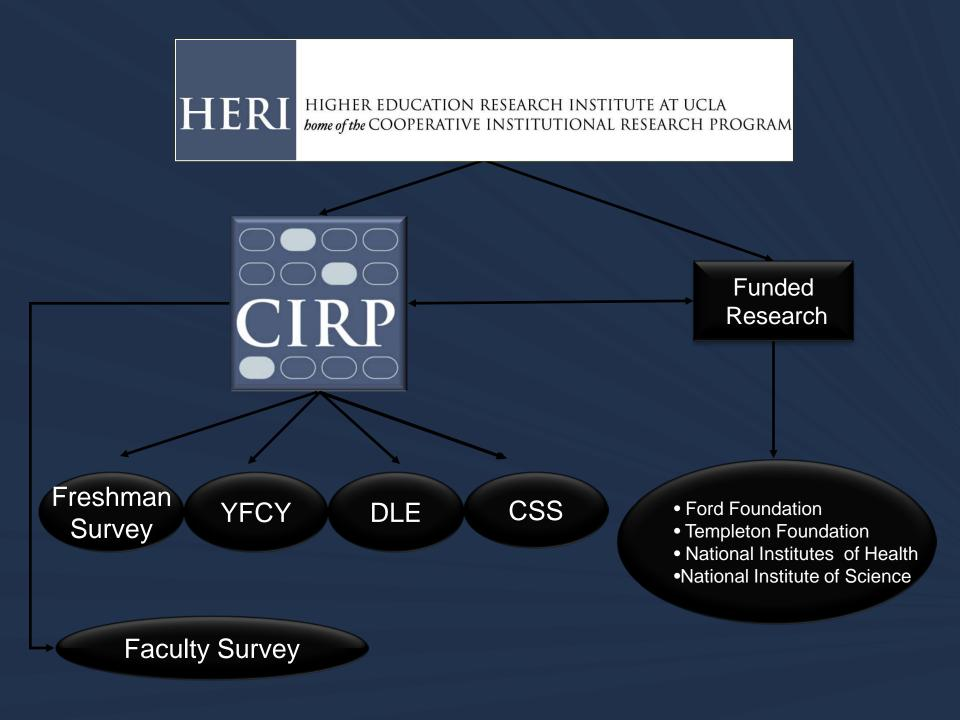
Assistant Director, Cooperative Institutional Research Program Higher Education Research Institute at UCLA



# Session Objectives

- Briefly introduce CIRP
- Understand potential applications of results to examine the undergraduate experience
- Highlight innovative institutional examples of CIRP use
- Discuss challenges and insights to using data





# What do CIRP Surveys Capture?

### **Environment**

YFCY/DLE/CSS




(e.g., place of residence during college, interactions with peers and faculty, curricular and co-curricular experiences)



### **Input**

CIRP Freshman Survey

(e.g., academic performance in high school, financial concerns, expectations, degree aspirations, self-concept in high school, race, sex)



### **Outcome**

YFCY/DLE/CSS

(e.g., gains in college, satisfaction with college, retention, post-college plans)



# Diverse Learning Environments Survey

- New instrument for 2011
- The DLE captures student perceptions regarding:
  - Institutional climate
  - Campus practices
  - Student learning outcomes
- Diverse student populations are at the center of the survey
- Separate versions for 2 and 4 year institutions
- Targets Sophomores and Juniors



# **CIRP** and Student Learning

- Help shed light on the undergraduate experience
- Understand strengths and weaknesses in educational programs
- Identify areas that need attention to improve student learning and success
- Help set expectations
- Help pinpoint aspects of the college experience that are not in line with institutional expectations
- Link with other institutional data



# **Items of Interest-Student Affairs**

### • Since entering this college, how has it been to:

 Understand what professors expect of you academically; Develop effective study skills; Adjust to the academic demands of college; Manage your time effectively; Develop close friendships with students

### Navigation

Utilize the following services: Writing center, Career counseling and advising,
 Academic advising, Financial aid advising, Study skills advising, Participated in study groups; Attended professor's office hours; Participated in a Faculty/mentor program; Participated in Racial/Ethnic or Cultural Center activities

### Validation

Faculty empower me to learn here; At least one faculty/staff member has taken an interest in my development; Faculty believe in my potential to succeed academically; Staff/faculty encourage me to get involved in campus activities Staff recognize my achievements; Faculty encourage me to meet with them after or outside of class; Faculty show concern about my progress

# **Campus Climate-Items of Interest**

- Sense of Belonging:
  - I see myself as part of the campus community; I feel I
    am a member of this college; I feel a sense of belonging
    to this campus; If asked I would recommend this
    college to others
- Pluralistic Orientation
  - Ability to see the world from someone else's perspective; Tolerance with others of different beliefs;
     Openness to having my own views challenged; Ability to discuss and negotiate controversial issues; Ability to work cooperatively with diverse people

# **Converting CIRP Results into Action**

- Student learning information should be actionable
- Goal is improvement-- of curricular and cocurricular programs, activities, services and ultimately the student experience
- That does not mean this is easy on a day to day basis.
   For many schools, using results represents significant a culture change
- Campuses that make good use of their survey results, have certain common elements...



# **Converting CIRP Results into Action**

- Advice from Institutions that make use of CIRP Results:
  - Develop a plan before the results are in
  - Examine and share the results broadly
  - Move beyond the data



# Develop a Plan

- Get to know the surveys; what they can and cannot do
- Show various departments items relevant to their student learning outcomes and assessment plans
- Involve campus stakeholders
- How/where do results fit in processes at your institution?
  - Culture of Evidence
  - Accreditation
  - Strategic Planning
  - Other Campus Initiatives



# Get to Know the Surveys: Questions Answered with CIRP Results

- Indicators about the quality of the learning environment
   (How many HWP do first years spend studying? Do students in learning communities report studying with other students more than those who are not)
- Description of student-faculty interaction (how many students indicate that the talked with faculty about coursework outside of class; that faculty provided them feedback about their academic work outside of grades; or an opportunity to apply classroom learning to "real-life" issues)
- Campus climate and navigation (since expanding our diversity programming, has our positive cross-racial interaction score changed?)
- Student expectations vs. reality (how many incoming first years expect to study abroad? How many actually have by senior year)
- Progress indicators (has having a community service requirement positively impacted our civic awareness score)
- Student variation between groups (How are transfer students different from traditional students?)



#### **Overview of Butler's Core Curriculum**

#### • The common Core elements:

- \* The First Year Seminar: Self, Community, and World (6 credit hours)
- \* The Sophomore Requirement: Global and Historical Studies (6 credit hours)

#### The general Core elements:

- \* Analytic Reasoning (3 credit hours)
- \* The Natural World (5 credit hours; includes lab component)
- \* Perspectives in the Creative Arts (3 credit hours)
- \* Physical Well-Being (1 credit hour)
- \* The Social World (3 credit hours)
- \* Texts and Ideas (3 credit hours)

#### In addition to the common and general Core elements:

- \* Butler Cultural Requirement (8 events)
- \* Indianapolis Community Requirement (1 course)
- \* Speaking Across the Curriculum Requirement (1 course)
- \*Writing Across the Curriculum Requirement (1 course)





#### **Focus On: First Year Seminar**

#### **Learning Objectives**

- •To reflect on "big questions" about themselves, their community and their world.
- •To develop the capacity to read and think critically.
- •To develop the capacity to write clear and persuasive expository and argumentative essays, with an emphasis on thesis formation and development.
- •To develop the capacity for effective oral communication and gain an understanding of basic principles of oral communication as they apply to discussion.
- •To understand the liberal arts as a vital and evolving tradition and to see themselves as agents within that tradition.
- •To develop capacities for careful and open reflection on questions of values and norms.
- •To develop the ability to carry out research for the purpose of inquiry and to support claims.

#### **CIRP "Habits of Mind"**

- Ask questions in class
- •Support your opinions with a logical argument
- •Seek solutions to problems and explain them to others
- •Revise your papers to improve your writing
- •Evaluate the quality and reliability of information you received
- •Take a risk because you felt you had more to gain
- Seek alternate solutions to a problem
- •Look up scientific research articles and resources
- •Explore topics on your own even though it was not required for a class
- Accept failure as part of the learning process
- Seek feedback on your academic work



#### What do we have and what are we using and what do we know?

#### **CIRP**

**Academic Self-Concept:** Butler students assessed themselves higher in academic ability, drive to achieve, and mathematical ability than students who attended comparable private universities.

**Pluralistic Orientation:** Butler students scored lower in their perceived abilities to work cooperatively with diverse people, to be tolerant of others with different beliefs, to be open to having their views challenged, to discuss and negotiate controversial issues, and to see the world from someone else's perspective.

**Wellness Perspectives:** Butler students more frequently felt overwhelmed by all they had to do and felt depressed as compared to students in peer institutions. Contrastingly, a higher rate of Butler students reported that their physical health was above average or better.

#### **Alumni surveys**

Our lowest scoring items on 2008 survey:

Enhanced understanding of international issues Increased awareness of political and social issue Appreciation of different cultures Cultivated responsibility as a citizen Understood one's interaction with the environment

Rubrics for each of the our Core areas





# Share the Results Broadly

- Package results around problems/priorities
- Don't do a "data dump" establish a "data dialog" instead
  - Why do these results look the way they do?
  - What other information do we have?
  - What other information do we need?

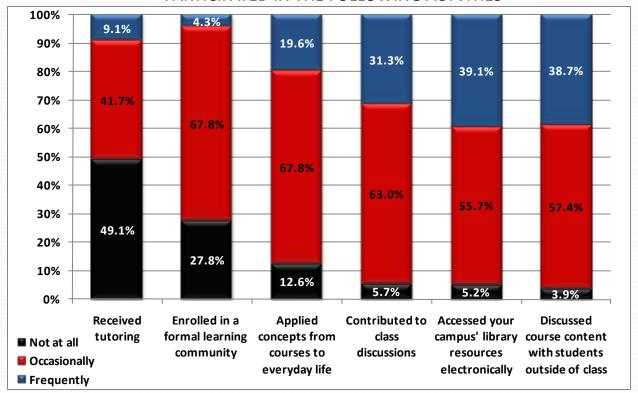




# **Academic Habits**

Exhibit 15 shows that 49.1% of participants did not receive tutoring during their first year at college.
 96.1% of participants occasionally or frequently discussed course content with students outside of class.

EXHIBIT 15: SINCE ENTERING VSU, PARTICIPANTS INDICATED HOW OFTEN THEY PARTICIPATED IN THE FOLLOWING ACTVITIES



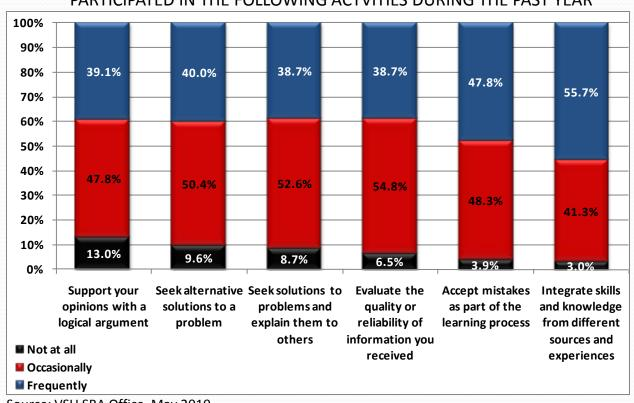
Source: VSU SRA Office, May 2010.



# **Academic Habits**

 Exhibit 18 shows that 97.0% of participants occasionally or frequently integrated skills and knowledge from different sources and experiences. Also, 96.1% of participants occasionally or frequently accepted mistakes as part of the learning process.

EXHIBIT 18: SINCE ENTERING VSU, PARTICIPANTS INDICATED HOW OFTEN THEY PARTICIPATED IN THE FOLLOWING ACTVITIES DURING THE PAST YEAR



Source: VSU SRA Office, May 2010.

# Share the Results Broadly

- Disaggregate!
- Emphasize the positive (and collective) rewards; avoid the "gotcha"
- Don't hold people responsible for things they cannot control
- Share results and actions taken in response, even small ones. Taken together, they add up.



### **Student Success**

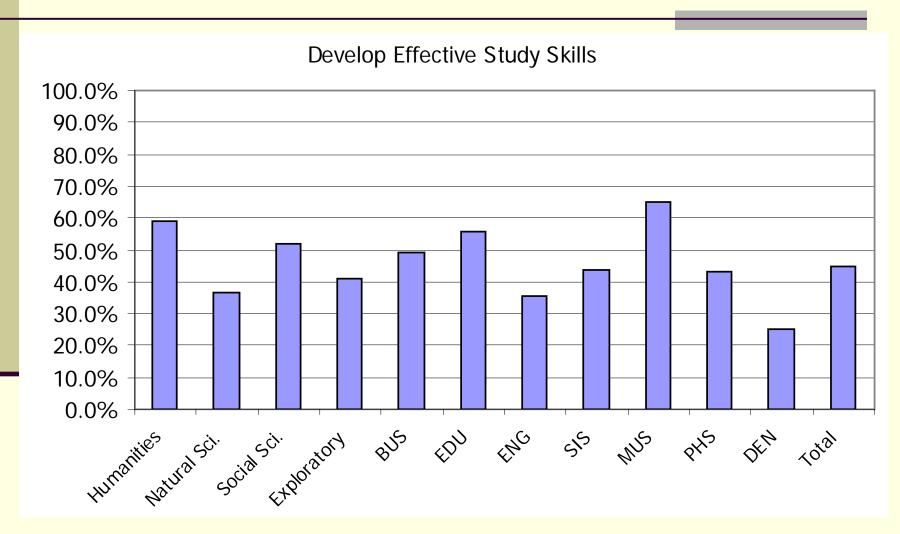
#### WASC requirement

- Study student success data on retention
- Disaggregate by student type and program

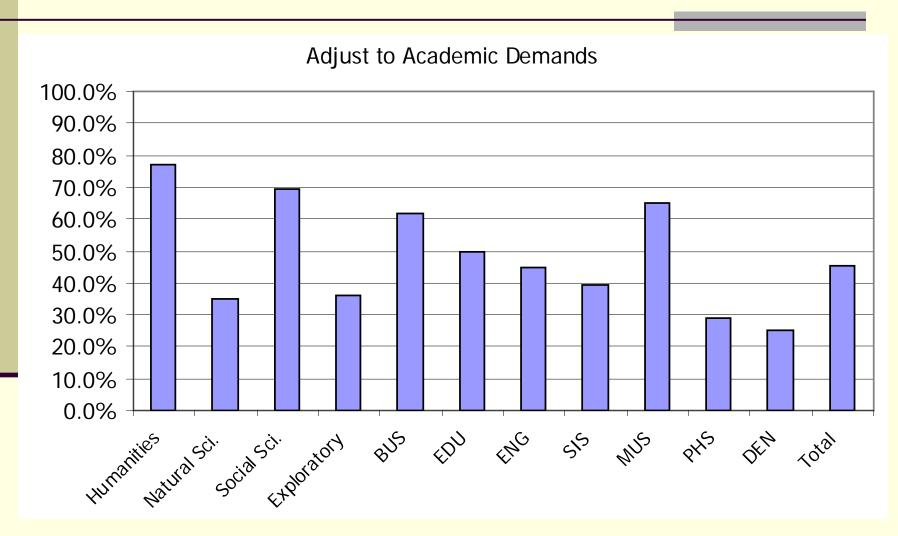
#### Retention Analysis Network at Pacific

- Faculty and administrators from each academic unit
- Community of practice
- CIRP data disaggregated by academic unit
- Students had a more difficult time adjusting in the first year compared to peers
- Qualitative analysis confirmed relationship building as a key to success in the first year

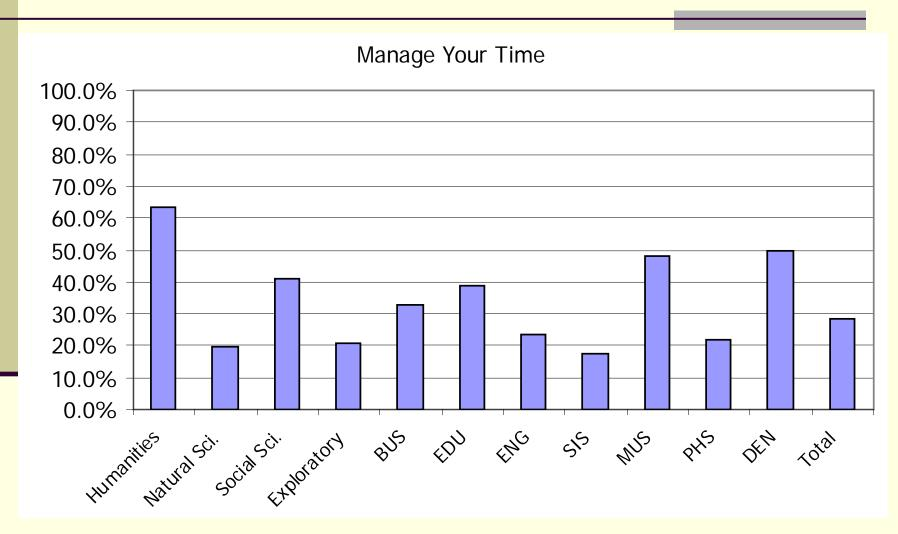
### CIRP First Year Findings



# CIRP First Year Findings



# CIRP First Year Findings



### **Broader Impact**

- First year improvements using data
  - Study skills sessions set up with peer advisors
  - Connect peer advisors to Pacific seminars
  - Expand student advisor roles
- Still needed an "early warning" system
- Some questions were added to orientation survey in 2009 to identify students who may be at risk
- I feel confident about my ability to study well in college
- I will be academically successful in my first year
- I will be socially successful in my first year

# **Move Beyond CIRP Data**

- Connect CIRP results to other student information
- Supplement CIRP reporting with analyses specific to institutional concerns
- Qualitative information provides the "why" to survey data's "what"
- Use data to assess impact of interventions/changes/new programs



# Institutional Examples: Beyond Reports

- **Grinnell College-**Used CIRP data to help frame special emphasis for their reaccreditation self study
  - Students reported high civic engagement and social justice goals, aspirations, and self-concepts; results prompted internal focus groups to examine nature and expectations for leadership and public service
- Santa Clara University-Used CIRP to examine missionrelated goal of involvement in compassion-related activities
  - Seniors valued compassion related activities greater than seniors 10 years prior, but participated in volunteer work less. Established a new gen ed requirement providing opportunity to link value with behavior

# In Conclusion

- Using CIRP Survey results involves more than just "decision-making"
- Establish expectations BEFORE you administer instruments
- Avoid the "perfect data" fallacy
- Create opportunities for collective deliberation and reflection about results (include students!)
- What can you do, how can CIRP help?



# **For More Information**

www.heri.ucla.edu

lpblake@ucla.edu

