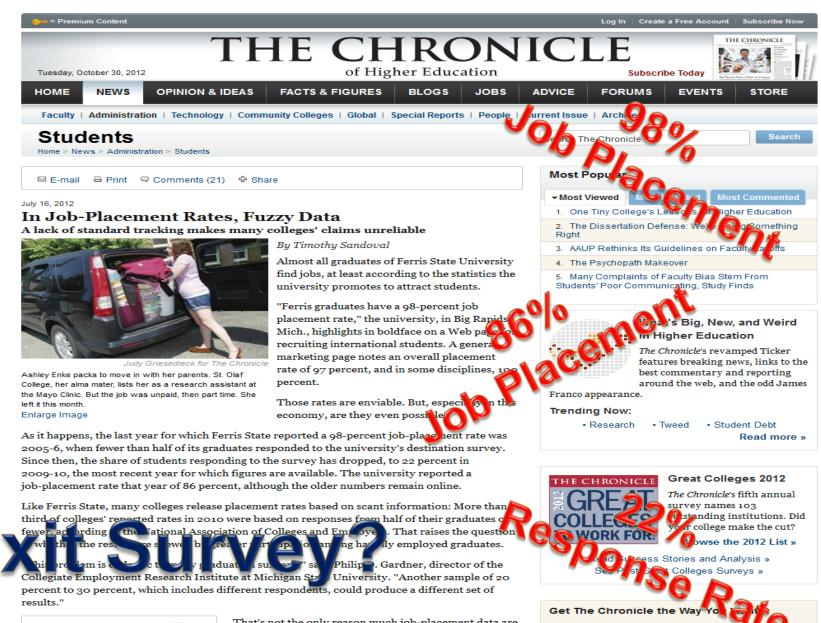
HEOA Disclosure: How One Institution is Reporting Graduate and Professional Education and Job Placement Rates

CAIR Conference Anaheim – November 9, 2012

Gary Lowe, EdD Gina Johnson, PhD







That's not the only reason much job-placement data are unreliable—for prospective study is a mparing ollows of arr occur, we every fig table for one, some ollows do you created in a table Some survey und ats in redia of a port raduation, and others track employment succer over several months. Some

Newsletters Stay current with e-mail u

RSS Feeds Get regular updates.

Print Subscribe now

iPad Download the free app now.

Digital Read the newspaper online

Mobile Take The Chronicle with you 24/7.

Types of Graduate and Professional Education in which the Institution's Graduates Enroll

Applies to	All institutions participating in Title IV, HEA Programs that have 4-year degree programs
Requirement	<u>Institutions must make available to current and prospective</u> <u>students information</u> regarding the types of graduate and professional education in which graduates of the institution's 4-year degree programs enroll. Institutions must identify the source of the information, and any timeframes and methodology associated with it.
How disclosed	Made available through appropriate publications, mailings, or electronic media



UC Grad School Attendance

Berkeley: 23% (Grad Senior Survey)

Davis: 42% (I-Year Alumni Survey)

Irvine: 27% (Grad Senior Survey)

UCLA: 41% (Grad Senior Survey)

Riverside: 44% (6 Month Alumni Survey)

San Diego: 32% (Postbac Survey)

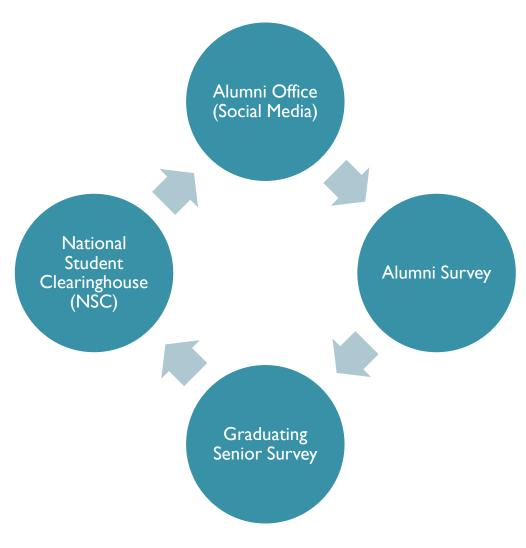
Santa Barbara: 30% (Grad Senior Survey)

Santa Cruz: 30% (UCUES)





Data Sources





Preparing the Data



How should graduate school be defined?

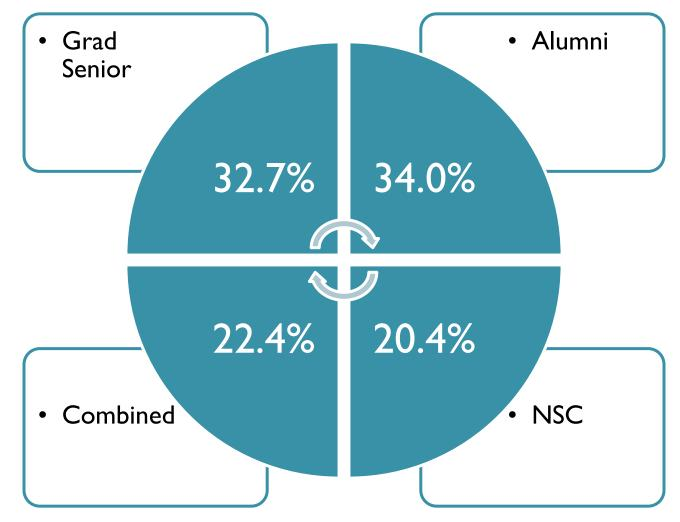


How should attendance be defined?





Methodology Impacts – Class of 2010/11





Student Database

CRISTAL	NAPOLES	CALIFORNIA STATE UNIVERSITY - EAST BAY
JACQUELYN	ΡΑΥ	Saint George University School of Medicine
EDUARTDO	MARTIN	UNIVERSITY OF CALIFORNIA-DAVIS
MARIA	CLAYTON	UNIVERSITY OF CALIFORNIA - MERCED
ZI	NAVAROLI	GOLDEN GATE UNIVERSITY
MARICELA	SALAM	CALIFORNIA STATE UNIVERSITY - SACRAMENTO
DANIEL	CARDONA	CALIFORNIA STATE UNIVERSITY - STANISLAUS
YANG	BHARADWAJ	Pepperdine Graduate University
RITEM	NGUYEN	American University of the Caribbean

Red = indicated they were accepted into graduate school on 2011 Graduating Senior Survey (also listed in NSC)

Green = indicated they were accepted into graduate school on 2011 Graduating Senior Survey (not listed in NSC) Yellow = indicated they were not yet accepted into graduate school, but planning to attend on 2011 Graduating Senior Survey (also listed in NSC)

Turquoise = indicated they are attending graduate school on 2012 1-Year Alumni Survey (also listed in NSC) Purple = indicated they are attending graduate school on 2012 1-Year Alumni Survey (not listed in NSC)

UCMERCED

Placement in Employment

Applies to	All institutions participating in Title IV, HEA Student FA programs
Requirement	<u>Institutions must make available to current and prospective</u> <u>students information</u> regarding the placement in employment of, and types of employment obtained by, graduates of the institution's degree or certificate programs. Institutions must identify the source of the placement information, and any timeframes and methodology associated with it. Under this provision, <u>institutions are not required to calculate placement rates, but</u> <u>an Institution must disclose any placement rates it calculates</u> for [the institution] or any program.
How disclosed	Made available through appropriate publications, mailings, or electronic media



Employment Data

- Alumni Survey used to collect employment data and posted on the UC Merced Profile
- Of the survey respondents currently employed, 13% are in a job highly related to their undergraduate major, 48% are in a moderately related job, 22% are in a somewhat related job and 17% are in a job not at all related to their major.
- Of the survey respondents currently employed, 28% are in a job highly related to their career goals, 30% are in a moderately related job, 22% are in a somewhat related job and 20% are in a job not at all related to their career goals.
- Of the survey respondents currently employed, 41% were offered their first position between 0 and 3 months after graduation, 25% between 4 and 6 months, 9% between 7 and 9 months, 16% between 10 and 12 months and 9% more than 12 months after graduation.

Job Placement Rates

Applies to	Institutions that participate in the Title IV, HEA Programs and advertise job placement rates for student recruitment
Requirement	An institution that advertises job placement rates as a means of recruiting students to enroll must make available to prospective students, at or before the time the prospective student applies for enrollment • the most recent available data concerning employment statistics and graduation statistics; • any other information necessary to substantiate the truthfulness of the advertisements; and • relevant state licensing requirements of the state in which the institutions is located for any job for which the course of instruction is designed to prepare students.
How disclosed	Information made available to prospective students



Questions about UCM's process?

How do you calculate or report these data?

Gary Lowe: glowe2@ucmerced.edu Gina Johnson: gjohnson@ucmerced.edu

